

Every gleaming bit of chrome, every nut and bolt, makes you want to ride the motorcycle and that is saying something!

**CAR & BIKE** 

It looks stunning and is the most affordable genuine café racer in the market. A tempting proposition, indeed.

**TURN OF SPEED** 

Nothing eliminates doubt like a pair of clip-ons and rearsets.

**MOTORING WORLD** 



England. 1950s and 60s. Young men and women hop between the cafes on their stripped-down motorcycles, riding, racing, and living a life high on freedom and style. The Continental GT 650, with its all-black variant and continuing retro-inspired colorways, is an ode to that era of rock-n-roll and a modern interpretation of the original icon, the Continental GT 250. With its sculpted tank, eager attitude and tucked-in riding position, the Continental GT 650 is perfect for carving up the back roads or having a ton of fun in the city.






## CONQUER THE CORNERS

The new '70s-inspired, all-black Continental GT 650 streamlines the retro café racer with its subtle yet stylish aesthetic. The blacked-out engine and exhaust fuse seamlessly with the machine's chassis, while upgrades like adjustable levers, improved grips, gloss black switch cubes, cast alloy wheels and an LED headlamp make it a modern motorcycle that's perfect for racing from one café to the next.



The GT 650 is powered by Royal Enfield's legendary, air/oil-cooled parallel twin-cylinder engine. The 648cc engine offers 34.9 kW at 7250 RPM and a maximum of 52.3 Nm of torque at 5150 RPM. A smooth throttle response throughout the rev range ensures sufficient power to make light work of the city traffic or carve up the corners.



The frame of the motorcycle, developed in conjunction with the legendary Harris Performance, has been thoroughly tested for durability and offers superior balance and handling. Together with a finely tuned suspension featuring 'piggy-back' gas-charged twin shocks, the chassis ensures that the GT 650 is a dynamic, lively and agile ride.





SLIPSTREAM BLUE



**APEX GREY** 




DUX DELUXE



BRITISH RACING GREEN



**ROCKER RED** 



SUMPGUARD, SILVER 1990423 LARGE ENGINE GUARD, STAINLESS STEEL 1990407 COMPACT ENGINE — GUARD, BLACK 1990408


COMPACT ENGINE GUARD, SILVER 1990406











TALL TINTED FLYSCREEN 1990414 PAINTED SCREEN KIT, BLACK MAGIC 1990468

RSU FINISHER KIT, BLACK 1990445 BAR END FINISHER KIT, BLACK 1990441

INTAKE COVER — KIT, BLACK
1990442

HEEL GUARD, PAIR, BLACK 1990443















**TOURING MIRROR** KIT, HOMOLOGATED 1990454



**BAR END MIRROR** KIT, HOMOLOGATED 1990401





TOURING DUAL -SEAT, BLACK 1990489

SINGLE -SEAT, RIDER 1990495

**SINGLE** 1990499

**SINGLE SEAT** SEAT COWL, — COWL, BRITISH — SEAT COWL, — COWL, BRITISH GT RED RACING GREEN GT RED RACING GREEN 1990497

**DUAL** 1990502 **DUAL SEAT** 1990500













## **ENGINE**

Type: Inline twin cylinder, 4 stroke / SOHC,

Displacement: 648cc

Ignition system: Digital spark ignition Gearbox: 6-speed constant mesh Maximum power: 34.9 kW @ 7250 rpm Maximum Torque: 52.3 Nm @ 5150 rpm

# CHASSIS & SUSPENSION

Type: Steel tubular, double cradle frame

Front suspension: Telescopic forks

Rear suspension: Twin gas charged shock-absorbers

with adjustable preload

### **DIMENSIONS**

Wheelbase: 1398 mm

Ground Clearance: 174 mm

Length: 2119 mm Width: 780 mm Height: 1067 mm

Fuel capacity: 12.5 litres

weight: 214 kg

### **BRAKES AND TIRES**

Front: 100/90-18 M/C 56H

Rear: 130/70-R18 M/C 63V / 130/70-18 M/C 63H

Front brake: 320 mm disc, ABS Rear brake: 240 mm disc, ABS

## **ELECTRICALS**

Electrical system: 12V - DC Battery: 12V - 12 Ah VRLA Head lamp: FPL 1.55 W LED

Tail lamp: 12 V, P21/5 W (Halogen)

Turn signal lamp: 12 V, 10 W

**Charger: USB** 





